



FY 2021-2022 results

Analyst & Press conference
19 May 2022





Gimv group results FY 2021-2022 - Highlights

Impressive growth of our companies leads to excellent results



Very strong portfolio performance

- Our portfolio companies showed their power and realized a considerable double-digit growth, both in sales and profitability
- Robust portfolio performance is a key driver of the result



Excellent results

- FY portfolio result of EUR 251 mio, or a return of 20.4%
- Substantial value creation trajectories evidenced by strong capital gains on successful exits



Portfolio growth and solid balance sheet

- Gimv's portfolio grows to a record level of almost EUR 1.5 bln
- Continued high investment level, both in several new companies and in numerous bolt-on acquisitions by our portfolio companies
- Solid financial position with sufficient liquidity to support our growth
- Proposal for increase in dividend to EUR 2.6 per share



Key figures FY 2021-2022

Investments

EUR 193.8 mio

New investments and
Intensive buy & build activity

Exit proceeds

EUR 218.9 mio

Realized money multiple on exits of 3.2x

Portfolio

EUR 1 448.5 mio (+17.5% in 1 year)

59 companies

Portfolio result
EUR 251.3 mio

Portfolio return

+20.4%

Available liquidity

EUR 377.8mio



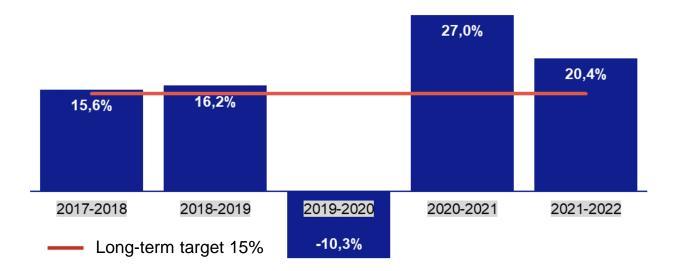


1. Strong portfolio result

FY portfolio result

- Total portfolio result in FY 2021-2022 of EUR 251.3 mio
 - EUR 147.5 mio realised result ao. significant capital gain on exit Summa, Incendin, Equipe Zorgbedrijven and Wolf
 - EUR 103.8 mio unrealised result Robust portfolio performance (see next slides)
- Total portfolio return of 20.4%

Portfolio return





Excellent performance in FY 2021-2022 with a solid double-digit growth in sales and profitability

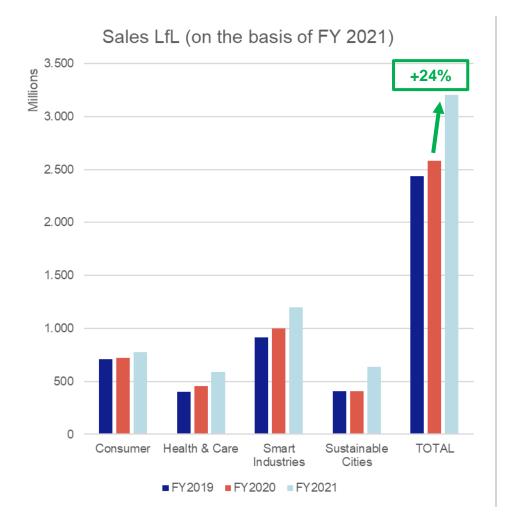
- FY 2021 operational performance demonstrates a strong positive trend both in terms of revenues as well as profitability with a strong double-digit growth versus last year.
- At the same time, several strategic buy-and-build investments were realised, which further accelerated growth...
- ...all in a context of disruptions in the global supply chain, higher raw material costs, rising energy prices and increasing labour costs.

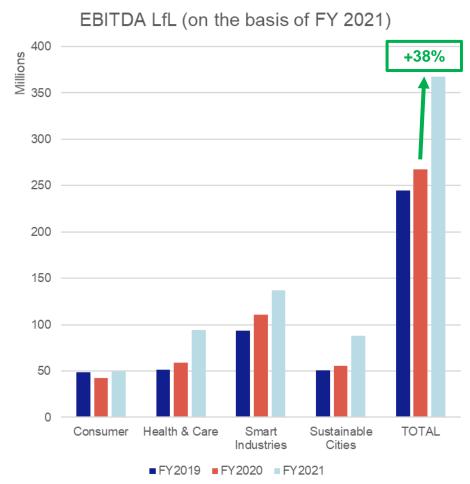
Sales Like-for-Like	FY 2021 vs. FY 2020	Of which organic
Total platforms	24%	ca. 55%

EBITDA Like-for-Like	FY 2021 vs. FY 2020	Of which organic	
Total platforms	38%	ca. 60%	



Excellent growth performance across all platforms



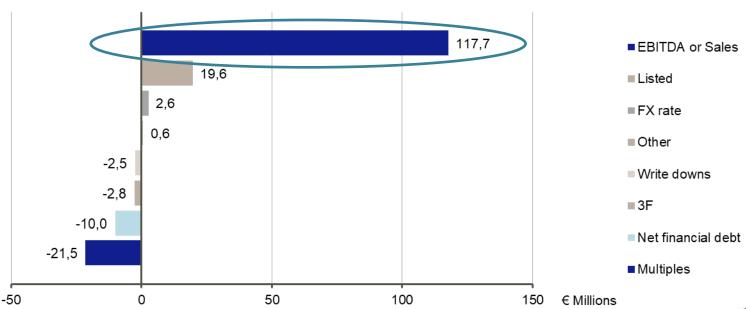




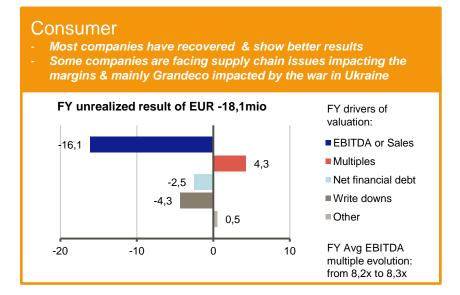
Unrealised result of EUR 103.8 mio Sales & EBITDA growth is the driver of the result

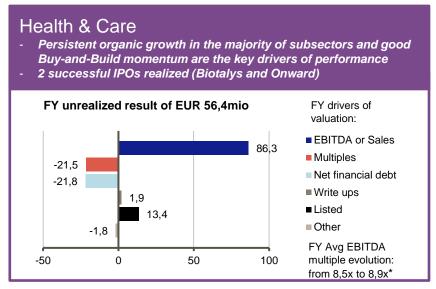
- Our portfolio demonstrates strong FY performance: turnover and profitability growth are the key contributor
 to the valuation result
- The weighted average EBITDA multiple went slightly up versus end March from 7.8x to 8.1x, determined by a change in portfolio composition (on a like-for-like basis, the average EBITDA multiple slightly dropped)

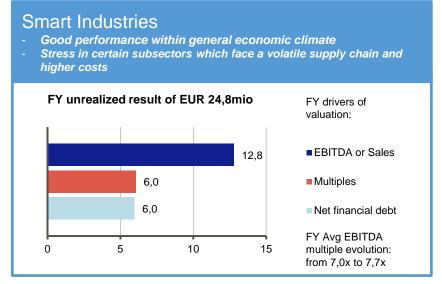
Sources of value creation FY 2021-2022

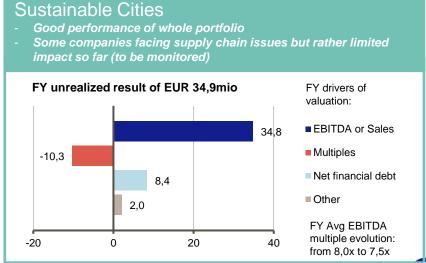


Platform analysis confirms performance as key contributor









^{* &}lt;u>Note:</u> evolution of weighted average EBITDA multiple is determined by shift in underlying composition of portfolio



Although the impact of the inflationary pressure on our portfolio companies still was limited in 2021, the continued effects can influence future margin growth

- Throughout 2021, the impact of a disrupted supply chain, rising energy prices and higher raw material costs on the top-line and profitability growth of our portfolio companies remained overall quite limited.
- Order books at our portfolio companies are in general still well filled, and a further increase in turnover looks realistic.
- Yet, the higher and longer than anticipated inflationary pressure and the secondary effects on wages and on consumer confidence can influence the growth rhythm of the margins in the course of 2022. The full year impact still remains to be seen.





FY 2021-2022 Investments at EUR 194 mio

Several new companies and a growing buy-and-build activity

FY 2021-2022 **INVESTMENTS EUR 193.8 mio** Investments by platform in EUR mio 78,5 74,8 24,4 14,2 1,9 HC SC CO SI Other % Investments by platform ■ SC ■ HC CO SI 39% Other

- EUR 100 mio invested in new portfolio companies ao.
 - Anjarium (HC; Switzerland)
 - eGruppe (SC; Germany)
 - GSDI (SC; France)
 - Olyn (CO; France)
 - Projective (SC; Belgium)
 - WDM-Deutenberg (SI; Germany)
- EUR 94 mio invested in existing portfolio mainly for buy-and-build 26
 bolt-on acquisitions in the portfolio (see next slide)
 - Alro strategic partnership with IPC
 - Baas/Verkley strategic add-on Baas
 - Grandeco acquisition of Wallsupply
 - Biolam buy-and-build platform of French laboratories
 - France Thermes acquisition of Salies de Béarn
 - GPNZ further roll-out of German dental chain
 - Rehaneo roll-out of German ambulatory rehabilitation provider
 - New capital rounds at some Life Sciences companies
 - IPO Biotalys and Onward Medical

Value creation through buy-and-build has become a material part of our core business

26 bolt-on acquisitions are realized in our portfolio during FY 2021-22

- Acceleration on buy & build through a sustained and structured full potential approach
- Combination of auto-financing capacity and Gimv add-on investments





Invest in European leader in surface treatment and adhesive films

- GSDI (FR) specialises in the surface treatment and installation of technical adhesive films. It offers solutions for renovation, thermal comfort, protection and decoration to its customers in the railway, building and food sectors.
- The Group has a recognised know-how in the railway sector, where it has developed strongly in the recent years thanks to its unique and reputable technical expertise. This has enabled GSDI to also support its customers abroad by opening subsidiaries in Spain, South Africa and Poland.
- Target for value creation consists of supporting the further growth ambitions in the railway market, both in France and internationally, and of accelerating the company's development in new high-growth segments. GSDI plans to expand its presence in the building sector, with the installation of thermal films to improve the energy performance of buildings, and with applications to improve hygiene and safety in the food industry.



www.gsdi.fr





Invest in omnichannel customer engagement through buy and build

- Olyn (FR) is a newly created digital marketing group focused on omnichannel customer engagement. As brands have become increasingly digital and consumers have made omnichannel purchasing part of their regular shopping behaviour, Olyn provides solutions to increase sales through the acquisition, conversion and reactivation of prospect clients.
- The first four companies composing Olyn are:
 - hipto, a conversociads© lead generation solution,
 - Avent Media, a leader in customer acquisition, traffic generation and CRM solutions,
 - Skaze, a multi-channel programmatic trading desk,
 - Influens Network, a digital agency for influencers.
- Olyn will pursue its strategy by attracting new carefully selected companies. Newcomers will bring complementary offers and expertise in terms of new acquisition channels or new levers to improve the conversion rate of personalised marketing campaigns. Discussions are ongoing with several potential targets.



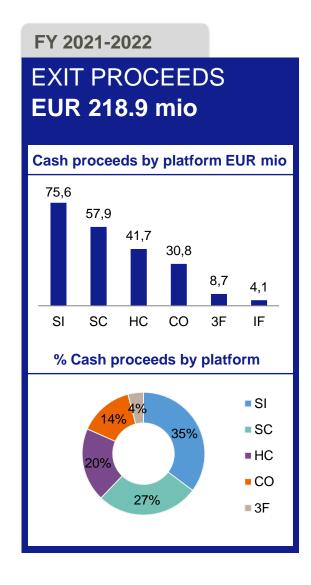
www.olyn-group.com





FY 2021-2022 Exit proceeds at EUR 219 mio

Successful value creation trajectories at Summa, Equipe Zorgbedrijven, Wolf & Incendin



- EUR 206.0 mio proceeds from portfolio exits
 - Equipe Zorgbedrijven (HC; The Netherlands)
 - Incendin (SC; Belgium)
 - Summa (SI; Belgium)
 - Wolf (CO; France)
- Strong realized performance metrics with a total realized money multiple at 3.2x and a combined IRR of 22% (well above our LT portfolio return target of 15%)
- Total capital gains FY 2021-2022 on exits of EUR 111.8mio



Equipe Zorgbedrijven grew into a leading independent provider of healthcare with a clear focus on specialisation and quality

- In 2015 Gimv acquired an equity stake in Equipe
 Zorgbedrijven. Throughout the Gimv investment period the
 company evolved towards a market leader in the
 Netherlands in hand and wrist surgery & therapy, with
 a strong position in aesthetic care and a growing presence
 in orthopaedics, ophthalmology & general surgery.
- Equipe Zorgbedrijven realized a successful growth:
 - Achieved impressive growth organic and non-organic

 by focusing on geographical expansion, scaling up
 the hub-and-spoke network, offering fully integrated
 care paths by adding rehab and physiotherapy
 activities as well launching new treatment areas.
 - Stepped up its operational excellence with clear focus on specialisation and quality
 - Employs today more than 380 people in its clinics in The Netherlands







Successful exit of Incendin, the market leader in fire protection products after an intense buy-and-build process

- In 2014 Gimv acquired a majority stake in Ecochem, a company in sustainable fire protection chemistry. An intense buy and build process with five acquisitions resulted in a group that today is a market leader in both fire-fighting ("active") and fire-retardant ("passive") chemistry with a whole range of products and applications for the construction and transport sectors and for electronic applications
- Besides the investments in bolt-on acquisitions, a new state-of-the-art production plant was built in Willebroek.
 This now allows Incendin to serve its customers in Europe and beyond in an efficient, high-quality and environmentally friendly manner
- The management was given the opportunity to invest heavily in research & development, with a strong focus on sustainability. This led, among other things, to the successful breakthrough technology of FFX, a range of fluorine-free additives for portable fire extinguishers respecting a safe and green environment.

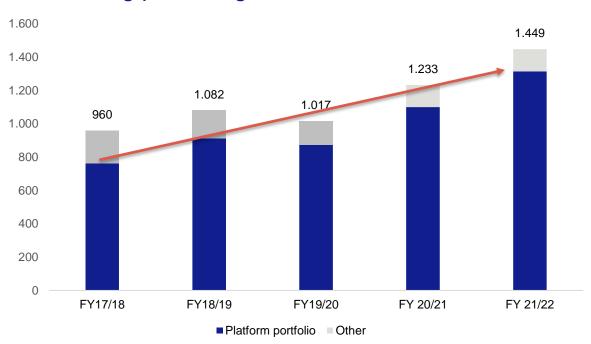
INCENDIN





Portfolio grows to a record level of EUR 1.45 bio driven by investments and value creation

Accelerating portfolio growth



- Over the last years our portfolio growth accelerated, in combination with an intense portfolio rotation
- 17% portfolio growth in FY 2021-22 to EUR 1.45 bio (42% growth in 2 years)
- 59 portfolio companies
- · Geographically diverse
- Young portfolio with further value potential: average duration platform portfolio of 3.6 years





Stepping up our ESG efforts

A proactive dialogue with our portfolio on ESG as integral part of #buildingleadingcompanies

Enabling ESG progress during holding period

+

Prepare companies for increased stakeholder expectations on ESG transparency

Focus on **ESG maturity** and **relevant ESG data** (human capital & governance)

Extensive ESG survey on full portfolio - 100% response rate

Themes included in the survey

Environment

Human capital

Supply chain

Stakeholder management

Governance

18,829 employees at work at our companies



58% of companies have initiatives to reduce GHG emissions



69.2% of companies have initiatives to reduce waste related to their products and/or services





72% of companies have initiatives to promote DEI among the workforce



Gimv #futureproof

Gimv Sustainable Finance Framework

- Issued in 2021
- Validated by Sustainalytics
- EUR 100mio sustainable bond issued
- >EUR 700mio eligible activities per 31/03/22
- Gimv's portfolio companies with a positive impact on planet & people

Gimv Climate Plan

- Maximum CO2 reduction by 2030
- Sustainability as a reflex
- Today -10% scope 1 & 2 emissions compared with pre-covid FY 2019-20









Diversity, Equity & Inclusion (DEI)

DEI employee survey as a basis for defining further ambitions & actions



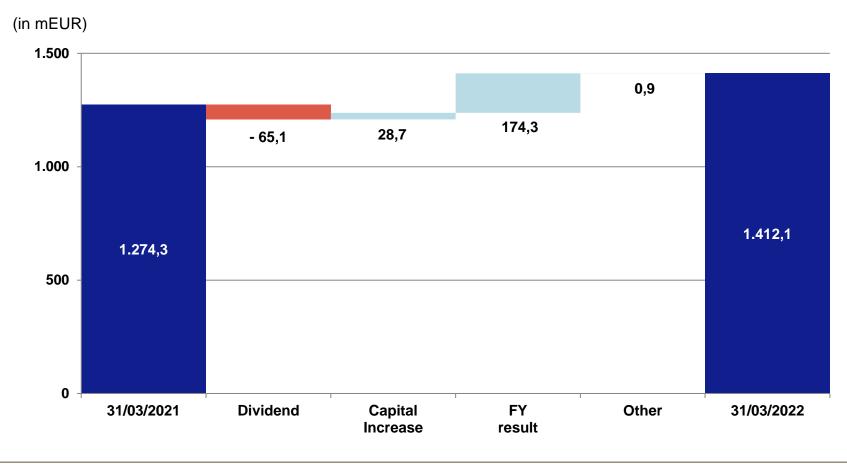






3. Wrap-up and conclusions

Strong rise in NAV: + EUR 4/share (+dividend pay-out of EUR 2.5/share)



NAV/share EUR 49,0^(*) EUR 53,0

(*) incl. dividend on FY 2020-21



Conclusions:

- Impressive performance of our companies produces excellent results
- Impact of current economic instability to be monitored
 - The **strength of our portfolio** is confirmed by the solid growth of our companies in FY 2021. Both sales and profitability grew at an impressive pace, combining organic growth with expansion through buy-and-build. Successful value creation was evidenced by strong capital gains on exits.
 - The war in Ukraine and the resulting economic instability reinforce multiple strains: disruptions in the international supply chain (ao. for technological components), increasing raw materials prices, a sharp rise in energy prices, wage inflation, etc. In our portfolio, order books are in general still well filled, top-line growth looks promising, but it cannot be ruled out that these challenges will have an impact on margins in 2022. In the current volatile environment, the extent to which this will affect our individual portfolio companies remains to be seen.
 - We have considerably **stepped up our ESG efforts** to future proof both Gimv itself and our portfolio
 - Our record-high and performing portfolio, our robust balance sheet and our strong liquidity
 position create the right conditions for the realization of Gimv's growth and value creation ambitions.

 At the same time, this allows us to propose a dividend increase to 2.6 EUR/share.







Annexes:
Additional information

Five largest investments make up 25% of portfolio

(based on NAV of 31 March 2022) > rank 1 to 5

Company	Activity	Platform	Location	Entry
C cegeka	Independent European ICT service provider		Belgium	2017
televic communication that matters	Supplier of high-tech/high-quality communication systems		Belgium	2020
MEDI - MARKT gut beraten - besser leben	Service provider in incontinence care @home		Germany	2018
SO BIOLAM LASORATORE DE BIOLOGIE MÉDICALE	Medical diagnostics laboratories		France	2020
claire	Equipment and solutions for the efficiency of the drinking water network		France	2018

Subtotal NAV 5 largest investments (in EUR mio)





Twenty largest investments

(ctd) > rank 6 to 10

Company	Activity	Platform	Location	Entry
VERKLEY KABELS & LEIDINGEN	Specialist contractor in cable and pipeline networks for energy and water		The Netherlands	2021
Coolworld Heatwarld	Full-service rental specialist in cooling and heating equipment		The Netherlands	2019
by spineart	Medical device company active in spine surgery		Switzerland	2016
UNITED DUTCH BREWERIES	Independent beer group	22	The Netherlands	2015
s ofatutor	Online learning platform	88	Germany	2021

Subtotal NAV 10 largest investments (in EUR mio)





Twenty largest investments

(ctd) > rank 11 to 15

Company	Activity	Platform	Location	Entry
KÖBERL Group	Facility management and technical building services		Germany	2019
GPNZ Gesellschaft für Praxisnachfolge in der Zahnmedizin	Chain of dental practices		Germany	2018
FRANCE	Thermal resorts		France	2018
GSDI CEPTET EN CONMETTIONE UNBAINE	Surface treatment and technical adhesive films		France	2021
LA COMTOISE	Developer and supplier of tailor-made cheese solutions	22	France	2018

Subtotal NAV 15 largest investments (in EUR mio)





Twenty largest investments make up 61% of total portfolio (ctd) > rank 16 to 20

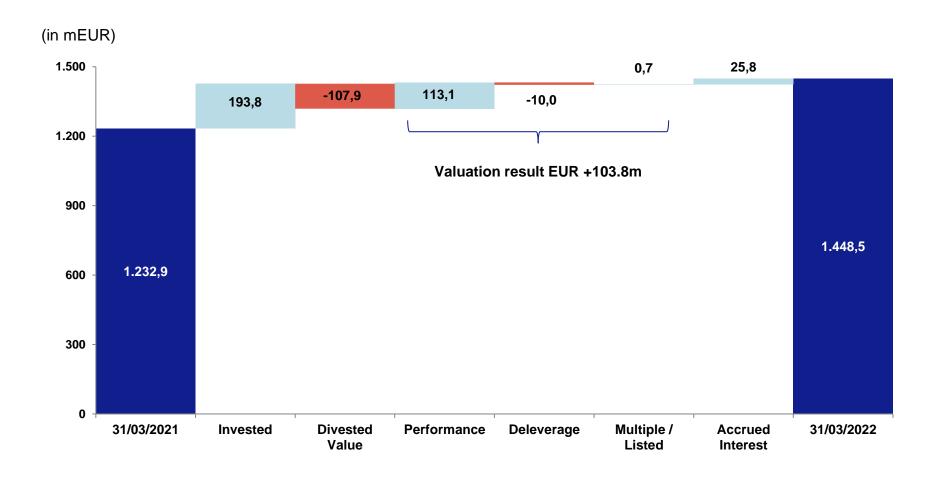
Company	Activity	Platform	Location	Entry
MEMAS ABSPERRTECHNIK	Road safety equipment		Germany	2017
ALRO GROUP WE COLOUR YOUR MOBILITY	Industrial coating of truck and car parts	*	Belgium	2019
eurocept	Specialty pharmaceuticals and medical homecare		The Netherlands	2013
itineris excellence in utilities	Software solution company for utilities		Belgium	2013
JOOLZ POSITIVE DESIGN	Premium baby strollers	22	The Netherlands	2016

Total NAV 20 largest investments (in EUR mio)





Total portfolio shows a second year of strong growth (+17%) to EUR 1.45bln



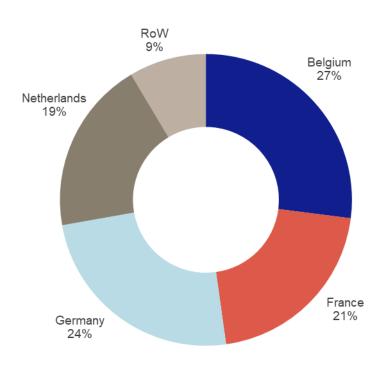


59 portfolio companies with a value of EUR 1.45 billion

Portfolio by platform

Infra & other Third party 5% Consumer funds 15% 4% Sustainable Cities 22% Health & Care 33% Smart Industries 21%

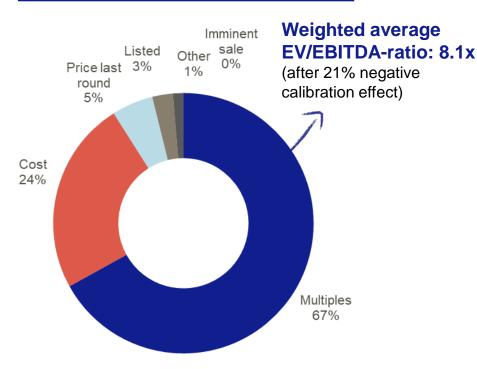
Portfolio by region



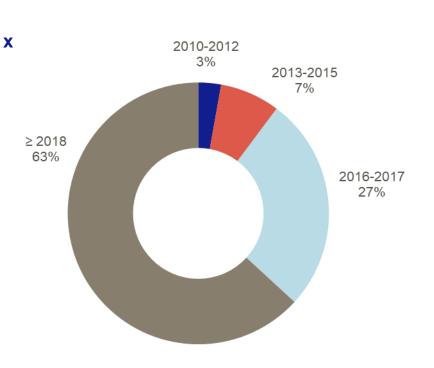


Portfolio breakdown according to valuation method and vintage

Platform portfolio by valuation method



Platform portfolio by ageing*

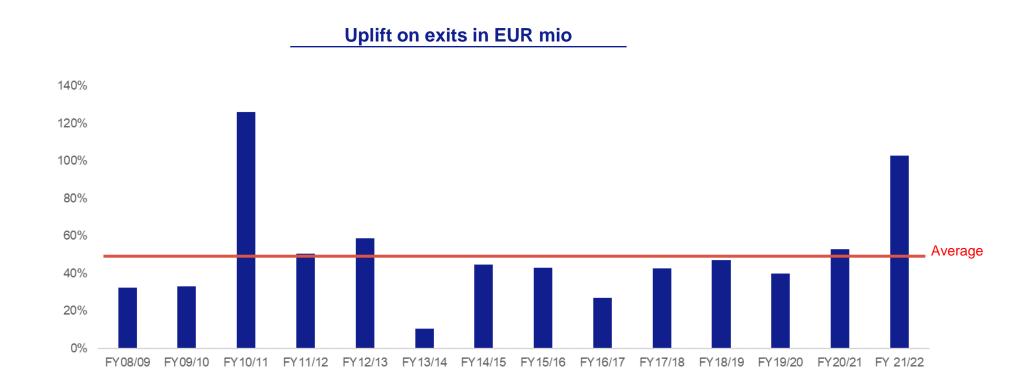


^{*} related to the year of initial investment



Long-term uplift on exits confirmed

- Cash proceeds from FY 2021-22 divestments: EUR 218.9 mio
- Uplift on opening equity of 31 March 2021: 103%





Portfolio with 59 companies and a value of EUR 1.45 billion





Disclaimer

- This document is being provided to you solely for your information. It is confidential, is not intended for distribution to the press or other media, and may not be reproduced or redistributed by mail, facsimile, electronic or computer transmission or by any other means to any other person.
- The information contained herein has been prepared using sources believed by Gimv NV ("Gimv") to be reliable. Whilst reasonable care has been taken to ensure that the facts stated herein are accurate and that the opinions and expectations contained herein are fair and reasonable, no representation or warranty, express or implied, is made by Gimv or its affiliates, with respect to the fairness, completeness, correctness, reasonableness or accuracy of any information and opinions contained herein. Any opinion, estimate or projection contained herein constitutes an opinion, estimate or projection as of the date of this document, and there can be no assurance that future results will be consistent with any such opinion, estimate or projection. The information in this presentation is subject to change without notice, it may be incomplete or condensed, and it may not contain all material information concerning Gimv. Without limiting the generality of the foregoing, liability for negligent misstatement in respect of the contents of, or any omission from, this document are hereby expressly excluded.
- Please be aware that the distribution of this document or the information contained in this document or otherwise provided in this meeting may be restricted by law in certain jurisdictions outside Belgium. Gimv does not represent that this information may be lawfully distributed in jurisdictions outside Belgium or that its shares may be lawfully offered in compliance with any applicable registration or other requirements in jurisdictions outside Belgium or pursuant to any exemption available thereunder. Gimv does not assume any responsibility for such distribution or offering. Accordingly, Gimv's shares may not be offered or sold, directly or indirectly, and this information may not be distributed or published outside Belgium, except in circumstances that will result in compliance with any applicable laws and regulations. Persons in whose possession this document or any of the shares come, must inform themselves about, and observe, any such restrictions.
- This document does not constitute or form part of any offer or invitation to sell or issue, or any solicitation of any offer to purchase or subscribe for, any shares in Gimv nor should it or any part of it nor the fact of, its distribution form the basis of, or be relied on in connection with, any contract or investment decision in relation thereto.
- It is the responsibility of any person not resident in Belgium who wishes to obtain this document or acquire shares of Gimv to ascertain that the legislation applicable in his or her country of residence is complied with and that all other formalities that may be required are fulfilled.
- Special Note With Respect to the United States and US Persons: Gimv's shares have not been and will not be registered under the US Securities Act of 1933 (the "US Securities Act") or qualified for sale under the laws of any state of the United States. In addition, Gimv is not and will not be registered under the US Investment Company Act of 1940. Neither this document nor any copy of it nor the information provided in it may be distributed directly or indirectly in the United States or to US persons (as defined in Regulation S of the US Securities Act). Gimv's shares may not be offered, sold or delivered in the United States of America or to, for the account or benefit of, US persons. Each recipient of this document is deemed to be representing to Gimv that it is not a US person, is not acting on behalf of a US person and will not distribute this document, directly or indirectly, or any copy of it or the information provided herein in the United States or to any US person.





Contact

Kristof Vande Capelle

T +32 3 290 22 17

France

kristof.vandecapelle@gimv.com

Belgium
Gimv nv
Karel Oomsstraat 37
2018 Antwerpen
T +32 3 290 21 00

The Netherlands

Gimv Nederland Holding BV

WTC The Hague

Prinses Margrietplantsoen 87

2595 BR Den Haag

T +31 70 3 618 618

Gimv France Participations SAS 83, rue Lauriston 75116 Paris T +33 1 58 36 45 60 Germany
Gimv
Promenadeplatz 12
80333 München
T +49 89 442 327 50

